# JADE BIRD FIRE ALARM SYSTEMS

## JBE-2135

## Addressable Sounder



## **Key Features**



- Low Profile design
- → High sound pressure level output
- >100dB(A)
- Requires additional supply line for 24 VDC
- Programmable softaddress by means of JBE-AT1 tool
- EN 54-3 certificate

JBE-2135 is an addressable EN 54-3 sounder designed to operate in a loop of intelligent fire detection and alarm devices with the Jade Bird Europe loop protocol.

The sounder device receives activation commands from the fire panel and generates its sound output accordingly.

The sounder needs to be connected to both the JBE communication bus and to the 24 V power bus. Its fault detection feature notifies the control panel when the 24V field bus is disconnected.

This sounder is compatible with the standard base JBE-2165.

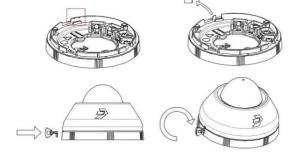
### Minimum sound pressure level

	Horizontal Plane					
dB(A) @ 1m	15°	450	75°	105°	135°	165°
	> 93	> 90	> 97	> 97	> 91	> 94
	Vertical Plane					
dB(A) @ 1m	15°	450	75°	105°	135°	165°
	> 94	> 90	> 97	> 98	> 90	> 94

#### Lock / Unlock

The mechanism for locking the sounder head to the base can be activated by removing the pre-cut plastic tab next to the keyhole using a knife, scissors or a similar tool. The tab to be removed is marked in the figure.

To detach a locked sounder, insert the key included with the base into base's keyhole and turn it 180° clockwise. Then, rotate the sounder head counterclockwise to release it from the base.



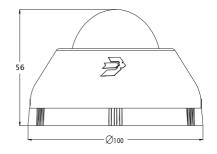
TECHNICAL DATA					
Category	EN 54-3 Type A sounder (Indoor)				
Working voltage	16-30 VDC (JBE protocol pulse amplitude)				
	18.5-28.5 VDC (24 VDC power bus)				
Connection	2-wire JBE communication bus, no polarity				
	2-wire 24V DC power bus, no polarity				
2-wire 24V DC power bus	≤0.3 mA @24 V				
Wiring	Twisted pair, max. wiring gauge 2.5 mm <sup>2</sup> (0.5 to 2.5 mm <sup>2</sup> )				
Current JBE comm loop	≤ 0.25 mA @24 V				
Current 24V DC bus	$\leq$ 50 mA @24 V; $\leq$ 1.2 W @24 V (When active)				
Sound pressure level	100 dB(A) @1 m; 1-2 kHz Swept Tone (0.25 Hz)				
Working temperature	-10 to +55°C				
Storage temperature	-20 to +60°C				
Environment humidity	≤ 95% RH (no condensation nor icing)				
Addressing method	Addressing tool JBE-AT1				
Address range	1-200				
Dimensions (ØxH)	100 mm × 67 mm				
Weight	0.1 kg (including base)				
IP rating	IP31				
Standards	EN 54-3:2001 EN 54-3:2001/A1:2002 EN 54-3:2001/A2:2006				
Declaration of Perf.	DoP-0370-CPR-3811-1				

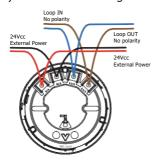
### Installation

Always observe local fire and electric installation regulations.

- 1. Secure a base JBE-2165 to the wall or ceiling (surface mounted)
- 2. Connect the field wires as perbelow
- 3. Program an unused loop address (1 to 200) to the sounder using the JBE-AT1 tool
- 4. Insert the sounder into its base and rotate it clockwise
- 5. Register the sounder into the fire panel's configuration
- 6. Test activation after the installation

Mechanical dimensions (all dimensions in mm) and connection diagram





Terminals	Connection
1 & 2	Signal Loop L1, L2 (no polarity)
3	24 VDC power line: (G) Negative
4	24 VDC power line: (V) Positive